



Your HDB Living













Starting Your HDB Living

Minimum Occupation Period (MOP)



THE STRAITSTIMES Published 11 Feb 23

6 BTO and 15 resale flats acquired by HDB over minimum occupation period breaches since 2017



THE STRAITSTIMES Published 22 Dec 22

HDB probing cases of BTO flats listed for sale after being left 'vacant' during minimum occupation period



It is the time period that you must stay in your flat

How long? 5 years

How is it calculated?

What is it?

Start from date of key collection

Starting Your New HDB Living

Renovating and Maintaining your Flat





Renting out of whole flat is not allowed during MOP

Sample floorplan of a 4-Room HDB flat

Starting Your New HDB Living

Renovating and Maintaining your Flat





Renting out extra bedroom(s) is allowed during MOP

Sample floorplan of a 4-Room HDB flat



Can I rent out the bedrooms? Extra bedroom(s)	What is the no. of bedrooms & tenants allowed?	Flat Type	Max. No. of Bedrooms allowed to rent out	Max. No. of Occupants allowed in each flat
can be rented out if your flat is 3-room or bigger		3-Rm	1	6
		4-Rm & bigger	2	6



e-Service

Change of Tenant (Renting Out of Flat) 🙆

Update changes to your tenants or their particulars. Approval must be obtained before new tenants move into the flat.

Payment of Admin Fee (a) Pay the administrative fee for your application to rent out flat.

Renewal (Renting Out of Flat) Get approval to renew the renting out of your flat. Eligibility conditions must be met.

Application to Rent Out Flat 🙆

Apply to rent out your flat. Eligibility conditions must be met.

How do I proceed to rent out a bedroom?

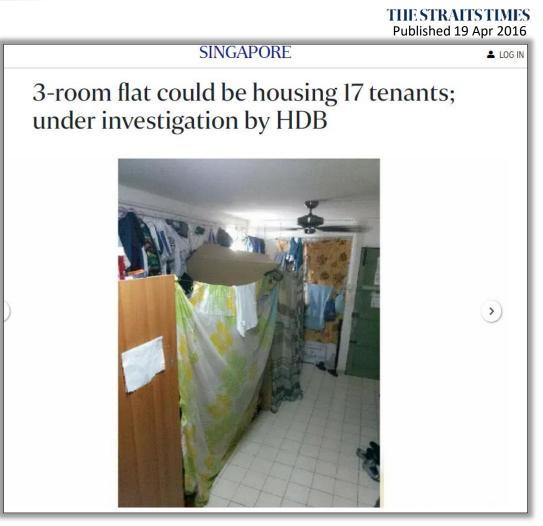
> Applications to rent out can be submitted online via HDB's e-services

Starting Your New HDB Living



THE STRAITS TIMES

Published 10 Sep 2013





Starting Your New HDB Living

Renovating and Maintaining your Flat

Buy Fire Insurance!

Compulsory to have HDB Fire Insurance so long as you have HDB loan

Covers cost of reinstating damaged internal structures and fixtures in event of a fire

Encouraged to buy additional Home Insurance

Covers other home contents eg renovation and household items





Hoardings On-site

- Completion & delivery of the flats are prioritised over the completion of precinct facilities
- Construction works for the common areas may still be on-going
- Hoardings will be put up within the site to ensure the safety of the workers & residents

Renovating and Maintaining your Flat











Renovating and Maintaining Your New HOME

Important Information on Renovations

Only Contractors listed in Directory of Renovation Contractors (DRC) can renovate HDB flats

It is an offence to not hire a contractor listed in the DRC to renovate an HDB flat

Check for renovation permit and ensure that works comply with HDB's conditions


Check the status of your renovation permit application by logging in to My HDBPage

https://go.gov.sg/





Engage licensed workers for the following works:



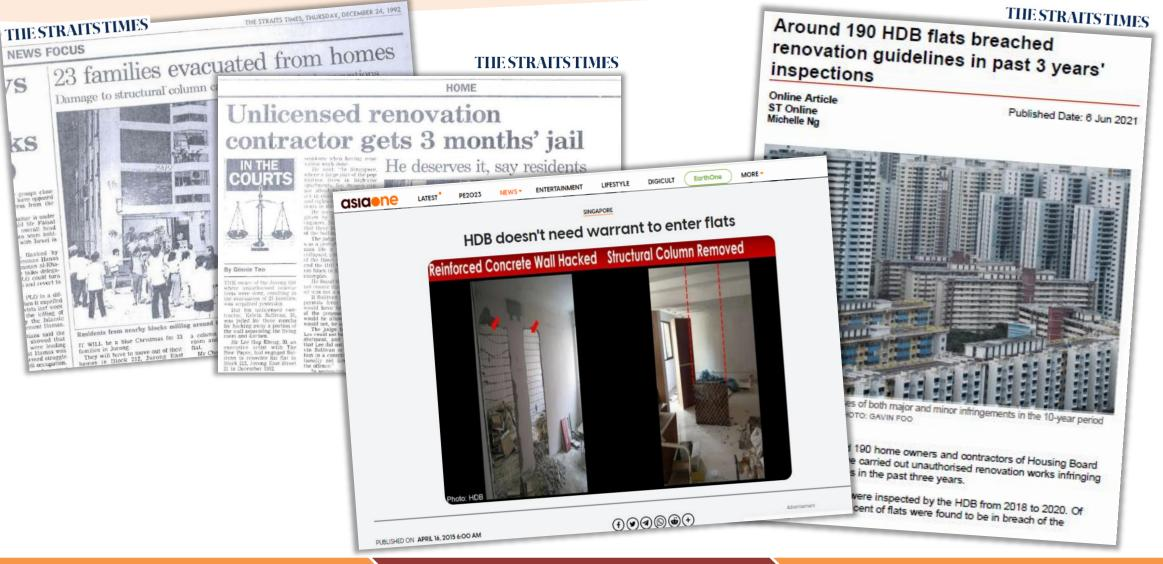


https://go.gov.sg/hdb-reno

Starting Your New HDB Living

Renovating and Maintaining your Flat

Important Information on Renovations



Renovating and Maintaining your Flat

Important Information on Renovations



Exposed reinforcement bars



Repair works for hacked structural column



Starting Your New HDB Living

Renovating and Maintaining your Flat

Renovating Responsibly

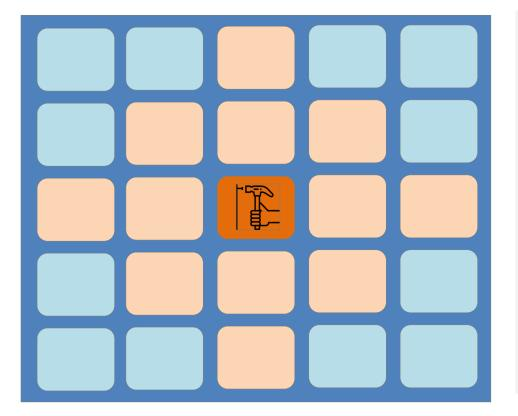


	Allowed	NOT allowed
Solution General renovations Plastering, laying of floor screed, painting, and other works that do not generate loud noises	Monday – Saturday 9am – 6pm	Sunday and Public Holidays
Noisy renovations Demolishing of walls, removing wall/ floor finishes, cutting of tiles, and any work that involves excessive drilling and hammering	Monday – Friday 9am – 5pm	Weekends, Public Holidays, and eve of major public holidays*

* New Year's Day, Lunar New Year, Hari Raya Puasa, Deepavali and Christmas

Renovating Responsibly





Renovation contractors should serve advanced notice to neighbours:

- 2-units all round
- 5 days in advance

Units that should receive the written notice

Renovating Responsibly



Remind your contractors and material suppliers to:

1) Dispose waste materials properly

2) Not to jam up the lift doors





Report via OneService app

Maintaining Your New Home



Home owner's responsibility

Mostly within the flat

- Floor and wall finishes
- Windows
- Sanitary fittings
- Doors and gate


Town Council's responsibility

Mainly outside the flat

- Common areas and common property Corridors
- Void decks
- External façade walls

Maintaining Your New Home





 Mop the floor regularly
Use suitable tilecleaning agents Check your windows twice a year ≻6.6 & 12.12

Windows





https://go.gov.sg/ hdb-minor-repairs





Good Neighbours Do This!





Simple ways on how you can be a good neighbour!



Keep the noise level down

Keep DIY works limited between 7am to 10.30pm



Get to know your neighbours

Take the initiative to Say "Hi"!



Keep corridors and common areas tidy and clutter-free

Arrange with Town Council for bulky waste disposal



Lend a helping hand to neighbours in need Offer to help with carrying of groceries



Be a responsible pet owner Clean up after your pets

Starting Your New HDB Living

Renovating and Maintaining your Flat

More Tips For Good Neighbours





https://go.gov.sg/ hdb-neighbourlinesstips

Starting Your New HDB Living

Renovating and Maintaining your Flat

Join Our Network!





Be a part of the Good Neighbours Movement Network



Friends of Our Heartlands Network

Starting Your New HDB Living

Renovating and Maintaining your Flat





Thank you Your HDB Living